

VACCINATION GUIDELINES

WHY VACCINATE?

Vaccines help prepare the body's immune system to fight the invasion of disease-causing organisms. Vaccines contain antigens, which look like the disease-causing organism to the immune system but don't actually cause disease. When the vaccine is introduced to the body, the immune system is mildly stimulated. If a pet is ever exposed to the real disease, his immune system is now prepared to recognize and fight it off entirely or reduce the severity of the illness.

CORE VACCINES

Core vaccines are considered vital to all pets based on risk of exposure, severity of disease or transmissibility to humans.

- Dogs: DAPP (canine parvovirus, distemper, canine hepatitis) and rabies
- Cats: FVRCP (panleukopenia (feline distemper), feline calicivirus, feline herpesvirus type I (rhinotracheitis)) and rabies

ELECTIVE VACCINES OFFERED:

• **Dogs**: Bordetella (Kennel Cough): - this vaccine should be given if your dog is frequently exposed to other dogs in environments such as grooming facilities, dog parks, boarding kennels, etc. It is given intranasally (via drops in the nose) and is repeated every 6 months to 1 year depending on exposure level.

VACCINATION FREQUENCY:

- Puppies & Kittens:
 - O Puppies should receive a series of vaccinations starting at 6-8 weeks of age. A veterinarian should administer a minimum of three vaccinations at three- to four-week intervals. The final dose should be administered at 14-16 weeks of age.
 - o SAHS administers rabies at the first eruption of permanent teeth, ensuring the pet is over 12 weeks old.
- Adults:
 - o DAPP and FVRCP vaccinations should be administered annually.
 - o Rabies: The 2nd rabies vaccination is recommended <u>1 year</u> following administration of the initial dose, regardless of the animal's age at the time the first dose was administered. Booster vaccines should be administered every 3 years. State, provincial, and/or local laws apply. (AAHA Vaccination Guidelines)

VACCINATION RISKS:

Immunizations should mildly stimulate the animal's immune system to create protection from specific infectious diseases. This stimulation can create mild symptoms, ranging from soreness at the injection site to fever and allergic reactions. As with any medical procedure, there is a small chance of side effects. In most cases, the risks are much smaller than the risks of disease itself. Most pets show no ill effect from vaccination.



CANINE VACCINE DETAILS

Rabies:

Rabies is a virus that may affect the brain and spinal cord of all mammals, including dogs, cats, and humans. Rabies is primarily passed through a bite from an infected animal. Some symptoms of rabies are extreme behavioral changes, hypersensitivity to touch, light, or sound, paralysis of the throat and jaw muscles and, the most commonly recognized, foaming of the mouth.

Canine Distemper: (<u>D</u>HPP)

Canine Distemper is a virus that affects a dog's gastrointestinal, respiratory, and central nervous systems. It is often fatal and is passed from dog to dog through direct contact with body fluids and/or respiratory secretions. The virus starts by attacking the respiratory system (sneezing, coughing, thick mucus coming from the eyes and nose, lethargy) and gastrointestinal system (vomiting and diarrhea). These signs quickly progress to neurologic symptoms (muscle tremors, seizures, vocalization), which are generally irreversible.

Canine Hepatitis: (DHPP)

Canine hepatitis is a highly contagious viral infection that affects the liver, kidneys, spleen, lungs, and eyes. It mostly affects young dogs under one year of age, though it can affect adults. Canine hepatitis is transmitted through direct contact with body fluids (urine, feces). Some symptoms of canine hepatitis are a mild fever, moderate lethargy, and slight loss of appetite.

Parainfluenza: (DHPP)

Canine parainfluenza is a highly contagious respiratory disease that is associated with kennel cough. It is is an acute inflammation of the upper airways that can progress to pneumonia in puppies or chronic bronchitis in older dogs. It is transmitted through contact with nasal secretions of infected dogs.

Parvovirus: (DHPP)

Parvovirus attacks the white blood cells and rapidly dividing cells in a dog's body, most severely affecting the intestinal tract. Parvovirus is extremely contagious and can be transmitted easily by anything/anyone that contacts an infected dog's feces. It is highly resistant and can live in the environment for years. Some symptoms of parvovirus are lethargy, severe vomiting, loss of appetite and bloody, foul smelling diarrhea.

Bordetella (Kennel Cough):

Kennel cough is a form of bronchitis that is like a "cold" in humans. A persistent cough with a "honking" sound is the main clue your dog has kennel cough. Kennel cough is generally passed from dog to dog from respiratory secretions. The most common way kennel cough is spread is in high density populations such as dog parks, grooming salons, or



boarding kennels.

FELINE VACCINE DETAILS



Rabies:

Rabies is a virus that may affect the brain and spinal cord of all mammals, including dogs, cats, and humans. Rabies is primarily passed through a bite from an infected animal. Some symptoms of rabies are extreme behavioral changes, hypersensitivity to touch, light, or sound, paralysis of the throat and jaw muscles and, the most commonly recognized, foaming of the mouth.

Rhinotracheitis: FVRCP

Feline Viral Rhinotracheitis (FVR) is caused by the feline herpesvirus and is a major cause of upper respiratory disease in cats. It is the most common cause of conjunctivitis (eyelid swelling, eye discharge, nasal discharge). The virus can infect cats of all ages and once infected, can never be cleared.

Calicivirus: FVRCP

Feline Calicivirus is one of many upper respiratory infections that affect felines. It can cause oral ulceration, ocular and nasal symptoms, etc. While they rarely cause death in adult cats, they often cause serious illness and death in young kittens. Calicivirus is transmitted by direct contact with infected eye, mouth, or nose discharge.

Panleukopenia: FVRCP

Feline panleukopenia virus (FPV), also known as Feline distemper, is a viral infection. It is caused by the feline parvovirus and once contracted, is highly contagious and can be fatal to the affected feline. It is transmitted through contact with an infected animal's bodily fluids, as well as by fleas. Some symptoms are bloody diarrhea, severe dehydration, anemia, and often death.



DEWORMING / PREVENTIONS

Pyrantel (Strongid): Kills hookworms and roundworms.



Roundworms are the most common intestinal parasite. Resembling **spaghetti**, adult worms are 3-4 inches long. Roundworms can be transmitted from **mother to baby** or by **ingesting** either infected rodents or infected feces.

Hookworms are smaller than roundworms but also found in the small intestine. Hookworms **feed on blood**. These can also be transmitted from **mother to baby** or ingesting infected feces.

Praziquantel: Kills tapeworms



<u>Tapeworms</u>: segmented parasites that are only transmitted by **ingesting a flea** infected with tapeworm eggs. Tapeworms are **not contagious** from pet to pet (or to you!). You will usually recognize the shedding segments that look like **small grains of rice**.

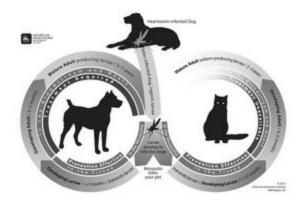
Heartworm Prevention¹:

- Whether the preventive you choose is a pill, a spot-on topical medication or an injection, all approved heartworm medications work by **eliminating the baby heartworm stages** of the heartworm.
- Unfortunately, in as little as 51 days, immature heartworm larvae can become adults and heartworm
 prevention cannot kill them. This is why it is so important to give prevention on schedule and to test yearly!
- The product we carry here is a MONTHLY pill that ALSO is effective against HOOKWORMS and ROUNDWORMS.



HEARTWORM DISEASE'


Heartworm disease is a **serious and potentially fatal** disease. It is caused by **foot-long worms** (heartworms) that live in the **heart, lungs and associated blood vessels** of affected pets, causing **severe lung disease, heart failure** and damage to other organs in the body.



<u>DOGS.</u> The dog is a **natural host** for heartworms, which means that heartworms that live inside the dog mature into adults, mate and produce offspring. If untreated, their **numbers can increase**, and dogs have been known to harbor **several hundred worms** in their bodies. Heartworm disease **causes lasting damage to the heart, lungs and arteries**, and can affect the dog's health and quality of life long after the parasites are gone. For this reason, prevention is by far the best option, and treatment—when needed—should be administered as early in the course of the disease as possible.

<u>CATS.</u> The cat is an **atypical host** for heartworms, and most worms in cats do not survive to the adult stage. Cats with adult heartworms typically have just **1-3 worms**. While this means heartworm disease **often goes undiagnosed in cats**, it's important to understand that even immature worms cause real damage.

The MOSQUITO plays an essential role in the heartworm life cycle. Mosquitoes can spread microscopic baby worms (MICROFILARIA) from an infected animal to an uninfected one. Once inside a new host, it takes approximately 6 months for the baby heartworms to mature into adult heartworms. Once mature, heartworms can live for 5 to 7 years in dogs and up to 2 or 3 years in cats.




Heartworm Testing¹:

- Puppies under 7 months of age can be started on heartworm prevention without a heartworm test (it takes
 at least 6 months for a dog to test positive after it has been infected)
 - The risk of puppies and kittens getting heartworm disease is equal to that of adult pets. Puppies and kittens should be started on a heartworm preventive as early as the product label allows, and no later than 8 weeks of age.
- Adult dogs over 7 months of age and previously not on a preventive need to be tested prior to starting



heartworm prevention.

- Annual testing is required to continue purchasing prevention through SAHS, even when dogs are on heartworm prevention year-round, to ensure that the prevention program is working.
 - Heartworm medications are highly effective, but dogs can still become infected. If you miss just one dose of a monthly medication—or give it late—it can leave your dog unprotected. (In as little as 51 days, immature heartworm larvae can become adults and heartworm prevention cannot kill them.) Even if you give the medication as recommended, your dog may spit out or vomit a heartworm pill—or rub off a topical medication.



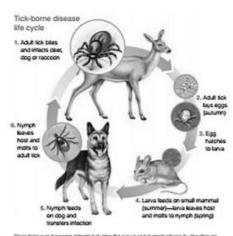
• Heartworm preventives are highly effective, but **not 100 percent effective**. If you don't get your dog tested, you won't know your dog needs treatment.

SNAP Heartworm 4DX Testing²:

- Tests for heartworm disease and 3 tick borne diseases: lyme disease, anaplasmosis, ehrlichiosis
- Any positive results should be followed up with treatment at your regular veterinarian

				×	
	Lyme disease	Anaplasmosis	Ehrlichlosis	Heartworm disease	
Parasite	Deer 5ck or black-legged 5ck (hodes spp.) carries bacteria and bites dogs, spreading infection		Brown dog tick (Phipicephatus sanguineus) carries bacteria and bites dog, spreading infection	Mosquito transfers worm larvae from infected dog to your dog; larvae develop into worms that live in the heart and its vessels	
Most common signs of infection	Silent infection Lameness Fever Swoten joints Kidney failure "Not himself-herself" Anorexia	Silent infection Lack of energy High fever Swolben, very painful joints Loss of appette Vorniting Diarrhea	From mild to severe: - Loss of appetite - Depression - Fever - Paintul joints - Bloody nose - Pale gums	No sign at first, then: Mild, persistent cough Reluctance to move or evercise Tiredness after moderate exercise Reduced appetite Weight loss	
Disease progression if left untreated	Damaged joints, fatal kidney disease (rare)	Very low numbers of platelets and white blood cells, chronic joint pain, neurological signs (rare)	Permanent blindness, autoimmune diseases, bleeding complications, death	Heart failure, lung disease, sudden death	
Coinfection	Coinfection with Lyme disease and anaplasmosis is possible. In addition, it's possible for your dog to become infected with any combination of parasitic diseases—including those not listed here.				
Diagnosis	Simple blood test: SNAP*4Dr.* Test (can detect four infections in one blood sample in less than 10 minutes). Other tests: Complete blood count , chemistry profile, urinalysis, other special tests, depending on initial findings and clinical signs.				
Treatment	Antibiotics: doxycycline, tetracycline	Antibiotics: dovycycline, tetracycline	Antibiotics: doxycycline, tetracycline	Adulticides (kills adult heartworms), melarsomine (Immiticide' taux mercumanant taux,	
Prognosis	If caught and treated early, the outcome is usually very good for a full recovery from symptoms. Some of these infections cannot be cured completely, but early intervention usually provides the best prognosis.				
Vaccine available?	Yes	No	No	No	
Other prevention	Daily tick inspection and removal, and the use of topicals and other veterinarian- dispensed products			Heartworm pills and topical preventatives (typically monthly)	

IMPORTANT: No prevention is 100% effective. Test your dog every year.



small mammats that harbor bacteria that cause Lyme disease or anaplasmosts.



2: IDEXX: https://idexxlearningcenter.idexx.com



Feline Combo Test (FIV/FeLV)³ - Surgery = both locations; Wellness = Brooks only

- Tests for Feline immunodeficiency virus (FIV) and Feline leukemia virus (FeLV)
- Any positive results should be followed up with treatment at your regular veterinarian

Feline Immunodeficiency Virus (FIV)

 FIV is a disease that causes suppression of the immune system and may limit a cat's ability to protect itself from common bacteria and viruses. The disease is transmitted cat to cat, usually by biting or scratching.

Feline Leukemia Virus (FeLV)

 FeLV is a disease that reduces the immune system's ability to protect itself against secondary infections. It is transmitted by casual contact between cats, such as **sharing a water bowl**, as well as through **bite wounds**.

Symptoms	FIV	FeLV
Weight loss		
Loss of appetite		
Lethargy	125	
Pale gums	24	
Bad breath		
Discharge from eyes/hose	- 1	

3: Idexx Pet Health Network: http://www.pethealthnetwork.com

Microchipping⁴

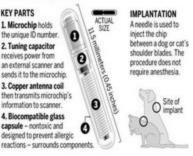
A microchip is about the size of a grain of rice. It consists of a tiny computer chip housed in a special type of glass. The material is made to be compatible with living tissue. The microchip is implanted between the animal's shoulder blades under the skin with a needle and special syringe.

In April 2015, the San Antonio City Council made MICROCHIPPING your pets REQUIRED BY LAW!!

- All dogs, cats, ferrets residing in San Antonio city limits must have a registered microchip.
- Registered microchip must show current ownership information including: Owner name, address, phone number (if available) and the description of the pet
- The owner of the pet is responsible for ensuring that the microchip is registered with current information. (If there is a change in pet ownership, the previous and the current owner are both responsible for ensuring the microchip is updated with new owner's information.)
- Dogs MUST wear a tag with the registered microchip number at all times while outdoors.
 - Microchips generally come with a tag from the microchip manufacturer with pet's respective microchip number engraved on it. If that tag is lost or misplaced, any tag with the microchip number associated with that pet worn on the pet's collar or harness will be considered in compliance with the law.

HOW A PET MICROCHIP WORKS

Veterinarians can implant these tiny devices in all kinds of pets including cats, dogs, birds and reptiles. Each chip carries a unique number that is linked in an online database to the name and contact information of the pet's owner.



REGISTRATION The pet and its owner are enrolled in a database, either by mail or on the Internet. But owners must keep their contact information up to date for the

system to work properly.

DETECTION The chip has no battery. It is energized by the radio waves of handheld scanners used by animal shelters and veterinarians.



^{4:} http://www.sanantonio.gov/Animal-Care/What-We-Do-Services/Low-Cost-Services/Microchipping